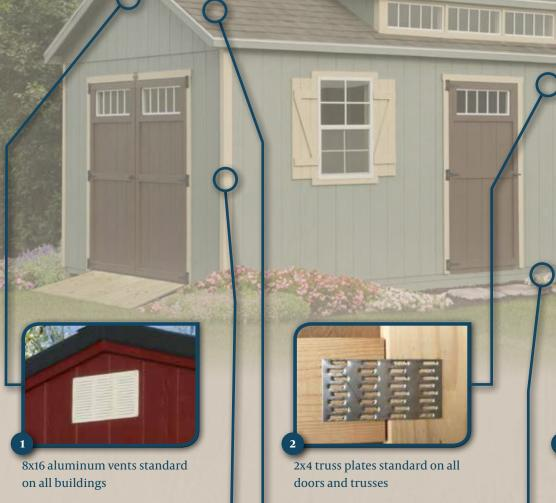


Discover the Difference



Cabins & Sheds







50 year LP treated trim with cedar grain for long lasting durability





choice of standard 30 year dimensional shingles or metal with a 40 year paint warranty



6 floor joists 16" on center installed on edge for greater weight loads





All our premier buildings have the metal roof option at no additional charge! Using the highest quality steel coupled with AkzoNobel's most durable silicone-polyester coating technology, CERAM-A-STAR 1050 Cool Chemistry. Our metal offers an unbeatable combination of performance and beauty backed by a 40-year limited warranty.



Table of Contents

	A second state in the second state of the seco	
		素
10		1
11		
13		
14		
16		
17		
18, 19, 24, 25		
20		
22 - 27		
28		
30		
	Station of the second second	
32 - 35	Contraction of the second second	
	AND A STATE OF AN	14 4A

the star to a

Mîmî Barm



The Mini Barn is perfect when you have small spaces but still need a place for your stuff. The Mini Barn might just be the thing you are looking for!



"I just Wanted to compliment you on the fine job your workers did on the shed and how polite and efficient they were. I couldn't be happier with the Barn. And I am very thankful I saw your ad in the paper. God's best to you and your crew."

-B. Smith, Columbus, Ohio

Mini Barn - Standard Collection

Shown with:

- Christiana Gray Painted Siding
- Red Painted Trim
- 30 yr. Shingles (Weather-wood)
- Standard Trim



Showing Optional Upgrades: • 6' Ramp



Shown with:

- - 6' Ramp

Mini Barn - Premier Collection

• New Holland Beige Painted Siding Brown Painted Trim • 40 yr. Metal Roof (Mocha Brown) • Diamond Trim on the Doors



Showing Optional Upgrades: • Diamond Trim on the Doors • 6' Ramp

Hî-Wall



Smart Siding = Smart Sheds = Smart Decisions

Our attention - grabbing Hi-Wall shed does more than declutter your garden and storage space. It can create a comfortable work space, provide a backdrop for prized plants or deliver a destination where you can relax and entertain friends.

Hi-Wall - Standard Collection

Shown with:

- Dark Gray Painted Siding
- White Painted Trim
- Standard Trim
- Black Metal Roof
- 2 24x36 Window



Showing Optional Upgrades: • Black Metal Roof • 2 - 24x36 Window

COLLECTIO

- Shown with: • 30yr Shingles (Glacier White) • 1 - 24x36 Windows • 6' Ramp

7

Hi-Wall - Premier Collection



Showing Optional Upgrades:

- Diamond Trim on Doors
- 1 24x36 Windows
- 6' Ramp

Garden Shed

"My shed was delivered today and I love it! Good

quality, good customer service so far"

-Carolee Y. Sullivan OH





Garden Shed - Standard Collection

Shown with:

- Christiana Gray Painted Siding
- White Painted Trim
- Standard Trim on Doors
- 30yr Shingles Thunderstorm Grey
- 2 24x36 Window
- 6' Ramp



UPGRADE

Showing Optional Upgrades:

- 2 24x36 Window • 6' Ramp
 - Î

Garden Shed - Premier Collection

Shown with:

- Buckskin Painted Siding
- New Holland Beige Painted Trim
- Arch-top Trim on Doors
- Third Color on Doors Brown
- 40yr Metal Roof (Mocha Brown)
- 1 24x36 Window
- Slatted Shutters
- 6' Ramp



UP

UPGRADE



Showing Optional Upgrades: • Arch-top Trim on Doors • Third Color on Doors - Brown • 1 - 24x36 Window • Slatted Shutters • 6' Ramp

Carriage House



Horse-drawn carriages are much less common now than in previous times, creating very little need in the modern world for true carriage houses. Accordingly, many carriage houses have been modified to other uses such as secondary suites, guest houses, garages, offices, workshops, retail shops, bars, restaurants, or storage buildings.

Carriage House - Premier Collection

Shown with:

- Dark Gray Painted Siding
- White Painted Trim
- Arch-top Trim on Double Doors
- Rounded Trim on Single Door
- Third Color on Doors White
- 40yr Metal (Black)
- 2 24x36 Window
- Slatted Shutters
- 6' Ramp



10

Showing Optional Upgrades: • Arch-top Trim on Double Doors • Rounded Trim on Single Door • Third Color on Doors - White • 6' Ramp

REDIT OLLECTION

Slatted Shutters

The Kampfire Kabin is perfect for long summer evenings by the lake or pool, or even in your backyard. The Kampfire Kabin is a popular choice when you need to relax after a long day at work! Just add this option to the barn of your choice.

Hi-Wall Kampfire Kabin - Premier Collection

Shown with:

- Clay Painted Siding
- White Painted Trim
- Diamond Trim on Doors
- 40yr Metal (Patriot Red)
- 3 24x36 Window
- 1 14x21 Window
- Loft with Ladder
- Porch Railing
- Railing or Log Post



<u>Showing Optional Upgrades:</u> • Diamond Trim on Doors • 1 - 24x36 Window

Garden Shed Kampfire Kabin - Premier Collection

Shown with:

- Mushroom Stained Siding
- Red Painted Trim
- Stall Trim on Doors
- Third Color on Doors Red
- Transom Window in Door
- 30yr Shingles (Rustic Slate)



Showing Optional Upgrades:

- Third Color on Doors Red
- Transom Window in Door
- 1 14x21 Window
- Loft with Ladder
- Log Post



• Stall Trim on Doors



Kampfire Kabîn



Back View



Garages



The Garage Packages let you turn any structure into a garage! Stronger floors with floor joists on edge. Diamond aluminum plate protects the entry and the Raised edge is designed to keep water out. Smart thinking!



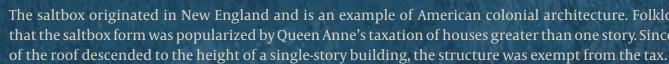
Garden Shed Garage - Premier Collection

Shown with:

- Christiana Gray Painted Siding
- White Painted Trim
- Garage Package (9'x6'9" garage door, single door, 1 - 2x3 window, heavy floor, *diamond plate*)
- Carriage House Garage Door w/ Windows and Deco Hardware • Stall Trim on Door
- Transom Window in Door
- 40yr Metal (Patriot Red)
- Deco Hinge on Single Door

Showing Optional Upgrades:

- Carriage House Garage Door w/ Windows and Deco Hardware
- Stall Trim on Door • Transom Window in Door
- Deco Hinge on Single Door









- Showing Optional Upgrades:
- Stall Trim on Doors
 - 40yr Metal Roof (Patriot Red)
 - 1 Flower Box

- Standard Collection

Hi-Wall Garage

Shown with:

- Red Painted Siding
- White Painted Trim
- Garage Package (9'x6'9" garage door,
- single door, 1 2x3 window, heavy floor, diamond plate)
- 40yr Metal Roof (Black)



Aluminum Plate



The saltbox originated in New England and is an example of American colonial architecture. Folklore holds that the saltbox form was popularized by Queen Anne's taxation of houses greater than one story. Since the rear

Saltbox - Premier Collection

Shown with:

- Aspen Painted Siding
- Red Painted Trim
- Stall Trim on Door
- Transom Window in Door
- Third Color on Doors Red
- 30yr Shingles (Old English Pewter)
- 1 24x36 Window
- 6' Ramp

Showing Optional Upgrades:

- Stall Trim on Door
- Transom Window in Door
- Third Color on Doors Red
- 6' Ramp

UPGRADE





Rochester



Rochester

The Rochester is perfect for storage and sitting on the porch after a long day, taking in the beautiful starry sky, listening to the tree frogs or reading a book.



Rochester - Premier Collection

Shown with:

- Dark Gray Painted Siding
- White Painted Trim
- Transom Window in Doors
- Third Color on Doors White
- 40yr Metal Roof (Black) • 2 - 24x36 Window
- Slatted Shutters
- Cupola with Weathervane



Showing Optional Upgrades: • Transom Window in Doors • Third Color on Doors - White • Slatted Shutters

• Cupola with Weathervane

Lakeside were great to work with! My husband is very "particular" and he couldn't

March & March 199 199 199 199 19 19 19 19 19

THE HEAT

-Kathy L. Sullivan OH

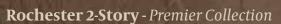
- Shown with:
- 5' Porch
- Stall Door Trim

- 2 24x36 Window
- Z Shutters
- Corbels

• 6' Ramp • 1 - 18x27 Window

14

Rochester 2-Story



 Aspen Painted Siding • White Painted Trim

• Transom Window in Doors • Third Color on Doors - Black • 40yr Metal Roof (Black)





COLLECTION

- 5' Porch
- Stall Door Trim
- Transom Window in Doors
- Third Color on Doors Black
- 1 18x27 Window
- Z Shutters
- Corbels
- 6' Ramp



Craftsman



The She Shed

If men have "Man Caves" Where they can escape, Why shouldn't women have their own escapes? Well, there's a new trend to help ladies everywhere Shed the stresses of the everyday: meet the "She Shed." Typically constructed in a backyard nook, these tiny cottages are perfect for women who want alone time for reading, creating, gardening, or even napping. There are no rules to building a She Shed; they're anything you want them to be (and then some).



Craftsman - Premier Collection

Shown with:

- Aspen Painted Siding
- New Holland Beige Painted Trim
- Standard Trim on Doors
- Transom Window in Doors
- Third Color on Doors Brown
- 30yr Shingles (Rustic Slate)



Showing Optional Upgrades: • Transom Window in Doors • Third Color on Doors - Brown • Z Shutters • 6' Ramp

Ordered a custom building and could not possibly be happier. They had by far the lowest price with the most option. They weren't bothered at all by our request for custom options unlike others we spoke to from different companies. -Jill G. Sullivan OH

• Z Shutters

• 6' Ramp

Three Season Gazebo

COLLECTIO

Three Season Gazebo - Premier Collection

Shown with:

- Mushroom Stained Siding
- Red Painted Trim
- Brown Storm Door
- 30yr Shingles (Rustic Redwood)
- 12 36x48 Window

Showing Optional Upgrades: • No Optional Upgrades Shown

Quaker Playhouse



Let the fun begin!



Quaker Playhouse - Premier Collection

Shown with:

- Sage Painted Siding
- White Painted Trim
- 4' Porch
- 30yr Shingles Roof (Rustic Slate)
- 2 14x21 Window
- Slatted Shutters
- Flower Boxes
- Loft with Ladder



Showing Optional Upgrades: • Slatted Shutters • Flower Boxes PREMER Collection

Lil Farmer Playhouse - Premier Collection

Shown with:

- Buckskin Painted Siding
- Brown Painted Trim
- 3' Porch
- 30yr Shingle Roof
- 2 14x21 Window
- Z Shutters



UPGRADE

18

Lil Farmer Playhouse



Chîcken Coop





Chicken Coop - Premier Collection

Shown with:

- Red Painted Siding
- White Painted Trim
- Diamond Trim on Door
- 30yr Shingles Roof (Rustic Slate)



Showing Optional Upgrades: • Diamond Trim on Door

PREMIER

Rancher - Premier Collection

Shown with:

- Mushroom Stained Siding
- Martin Cream Painted Trim
- Diamond Trim on Doors
- Transom Window in Doors
- 30yr Shingle Roof (Weathered-Wood)
- 2 24x36 Window
- 6' Ramp



• 6' Ramp

20

Rancher

TELET

Showing Optional Upgrades:• Diamond Trim on Doors• Transom Window in Doors

Log Cabin Collection



Cottage - Premier Collection

Shown with:

- Rustic Cedar Stained Siding
- 40yr Metal Roof (Galvalume) • 3 - 24x36 Windows
- Z Shutters



- 40yr Metal Roof

Camping Cabin - Premier Collection

Shown with: Mushroom Stained Siding • Screened in Porch



and the second second

IFF

• 40yr Metal Roof (Burgundy • 1 - 14x21 Window



22

There is no cure for cabin fever, THANKFULLY!

Showing Optional Upgrades: • Z - Shutters • 40yr Metal Roof

Cabin Rules

Enjoy the fresh air Relax, rewind, refocus, renew Gaze at the stars & watch the sunrise Take long walks Build campfires Dream great dreams If you mess it up, clean it up Make memories and s'mores Seize every minute Don't feed the bears

Log Cabin Collection cont.





Homesteader Jr. Playhouse - Premier Collection

Shown with:

- Mahogany Stained Siding
- 3' Porch
- 30yr Shingles (Forest Green)
- 2 14x21 Windows
- Slatted Shutters
- Dormers on Roof





24

Pioneer Playhouse - Premier Collection

Shown with: • Rustic Cedar Stained Siding

- 4' Porch
- 30yr Shingles (Forest Gree
- 2 14x21 Windows
- Slatted Shutters
- Flower Boxes



•Slatted Shutters • Flower Boxes



Log Cabin Collection cont.



Homesteader - Premier Collection

Shown with:

- Mahogany Stained Siding
- 4' Porch
- 30yr Shingles (Forest Green)
- 2 24x36 Windows
- Slatted Shutters
- Flower Boxes
- Dormers on Roof



Showing Optional Upgrades: Slatted Shutters • Flower Boxes

I wish to express my pleasure with my purchase with you people. Fine Quality and Construction. Your helpers were pure gentlemen. Thank you for the enjoyable experience.

-T. Urban, Ashland, Ohio

Double Wide Cottage - Premier Collection

╉

Shown with:

27

VIE

• Rustic Cedar Stained Siding • 40yr Metal Roof (Forest Green) • 6 - 24x36 Windows • 9 Lite Prehung Door • Log Posts



Showing Optional Upgrades: • 40yr Metal Roof

Detail Specs





LP SMART FACT: Zinc borate is safely used in household items including paper, carpet and paint.

EXTREME PROTECTION IN TOUGH CLIMATES

Exterior trim and siding area often subjected to extreme temperatures, moisture and insects. That's why all LP° SmartSide° products feature our exclusive SmartGuard process. Only SmartGuard offers four components of protection against termites and fungal decay.

TREATED TO THE CORE

Every LP SmartSide product is treated to the core with an advanced formula of binders, waxes and zinc borate before being bonded with a waterresistant, resin-saturated overlay. This process helps keep out moisture for longterm durability and strength against harsh weather.

LP[®] SmartGuard[®]

ENGINEERED TOUGHNESS TO RESIST HARSH CLIMATES

THE POWER OF SOUND ENGINEERING AND SMART PRODUCT DESIGN

WAXES

Special water-resistant waxes coat Offe each strand or fiber of wood agai for enhanced durability in rainy, over humid environments. whil qual

RESIN-SATURATED OVERLAY Offering the final layer of protection against the elements, a resin-saturated overlay resists moisture intrusion while providing a durable base for quality paint adhesion and beauty.

ZINC BORATE

Engineered wood products treated with zinc borate have been proven to effectively resist damage from termites and fungal decay for decades. Safe for children and pets, this naturally occurring additive provides long-lasting performance that preserves the beauty of LP SmartSide Trim and Siding.

ADVANCED BINDERS LP SmartSide Trim and Siding provide incredible strength to resist impact damage thanks to their industrialgrade binders and resins. You'll have the confidence of knowing that your siding can stand up to everyday airborne debris such as hail, sticks

and golf balls.

Building Specifications

Item	Standard Collection	Premier Collection	Cabin Collection
24x36 Window	Saltbox - 1	Saltbox, Garage Package - 1 Craftsman, Carriage House, Kampfire, Rochester, Rochester 2 Story, Rancher, & Chicken Coop - 2	Cottage, Homesteader, Camping, - 2
14x21 Window		Kampfire - 1 Lil' Farmer - 2 Quaker - 2	Camping Cabin - 1 Homesteader Jr 2 Pioneer - 3
4x4 Pressure Treated Skids	8' wide - 3 Skids 10' wide - 4 Skids 12' wide - 5 Skids	8' wide - 3 Skids 10' wide - 4 Skids 12' wide - 5 Skids Sheds with porches - call	8' wide - 3 Skids 10' wide - 4 Skids 12' wide - 5 Skids 14' wide - 7 Skids Sheds with porches - call
Floor Joists	2x4 floor joists 16" on center Set on edge	2x4 floor joists 16" on center, Set on edge. 12" on center set on edge for Garage plus, laminated beam for extra strength	2x4 floor joists 16" on center Set on edge
Flooring	3/4" T-G LP ProStruct floor with SmartFinish	3/4" T-G LP ProStruct floor with SmartFinish	3/4" T-G LP ProStruct floor with SmartFinish
Wall Framing	2x4 framing 24" on center	2x4 framing 16" on center	2x4 framing 16" on center
Siding	LP SmartSide or vinyl siding	LP SmartSide or vinyl siding	Logsiding
Trusses	24" on center	24" on center	24" on center
Roofing	Laminated dimensional shingles	Laminated dimensional shingles or 40 year metal roofing with purlins and sheathing	Laminated dimensional shin- gles
Roof Sheathing	7/16" osb	7/16" osb	7/16" osb
Vents	8" aluminum gable vents - 2	8" aluminum gable vents - 2	
Double Doors	8' wide sheds - 52w x 72h doors All other sizes - 72w x 72h doors	8' wide sheds - 52w x 72h doors All other sizes - 72w x 72h doors	

All 12' wide and over buildings are measured across eave to eave due to DOT regulations. All other buildings are measured from floor framing. Specifications and sizes may change without notice depending on product availability or unpredictable circumstances.

Buy or Rent to Own • No Credit Check

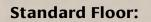
• All 12' wide and over buildings are measured across eave to eave due to DOT regulations. All other buildings are measured from floor.

30		0
	 	 _

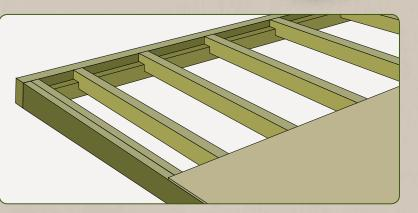
Structure Details







- 4x4 Skids 2x4 Floor Joist 16"0.C. installed on edge for extreme weight loads
- 3/4" Treated Smart Floor





Floor Upgrades:

- 12" O.C. Floor Joist
- 2x6 Treated Floor Joist
- Treated Plywood Floor Package
- Double Layer Treated Plywood
- Double Layer Smart Floor

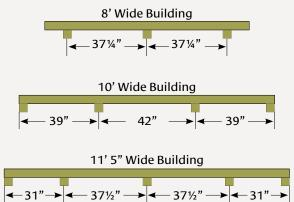
Stronger **Better Floors**

Make sure your new shed comes with a heavy duty floor. Your shed from Lakeside Cabins comes standard with 3/4" Smartfloor and 16" on center joists, or, if you get a garage, it comes standard with 12" on center joists. We tested this standard garage floor with a 30,000 lb tractor, or 15 tons. That is equal to 1,300 lbs per square foot!

Just a couple of the features and benefits:

- Comes with 10 year limited warranty
- · Easier to sweep than traditional plywood or plank flooring
- World- class resistance to termites
- Simple to paint and stain

















30

Custom Buildings

Dream it! We'll build it!

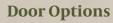





Door Options

Double Panel

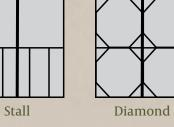







Cross Buck with

Arch Window





White





Rounded

Garage Door Color Options







Steel Door

house door

Prehung

Arch Top







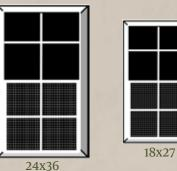


Long with Rec. Grille

- 11

Arch 2 with Grille

Window Options





Window Trim Options





Standard Trim

Standard Trim with Flowerbox

Additional Options



Loft

Cupolas





Bear

Shown in white with black roof also available with copper roof

Garage Door Options

Carriage House

Long Brace

Plain

Carriage House w/ Windows

Plain-Short

Short with Grille

Shown with Carriage House door and Arch 1 grille and Deco hardware

Optional Arch Framing

32



one	
()	

Long with Square Grille

Î	

C WYOD









Slatted Shutters



Z-Shutters



Vinyl Shutters

Ridge Skylight



Ramp



Ohio State





Rooster

Options



Driftwood



Shingle Options*





Rustic Black

Rustic Redwood







Thunderstorm Grey


Olde English Pewter



Vinyl Siding Colors*

Stain Colors*

Mahogany



Mushroom

Rustic Cedar

*Note: Due to the effect of light, age and printing process, all color samples on these pages may vary slightly in color or sheen from the actual materials.

34

Roof Selecti



Rustic Evergreen



Harvest Gold

Rustic Slate



Weathered Wood



Glacier White

18. Burgundy



Buy or Remt to Own no credit check

Lakeside Cabins 7389 St Rt 13 Shiloh, OH 44878 419-895-1998

